






Kenton County School District

April 2025 Board Meeting

School Year 2023-2024 Performance \$1,245,131 in Avoided Cost Savings

resulting in a positive impact on our environment!

Environmental Impact All Schools



Current Year: 12-mo ending Jan 2025

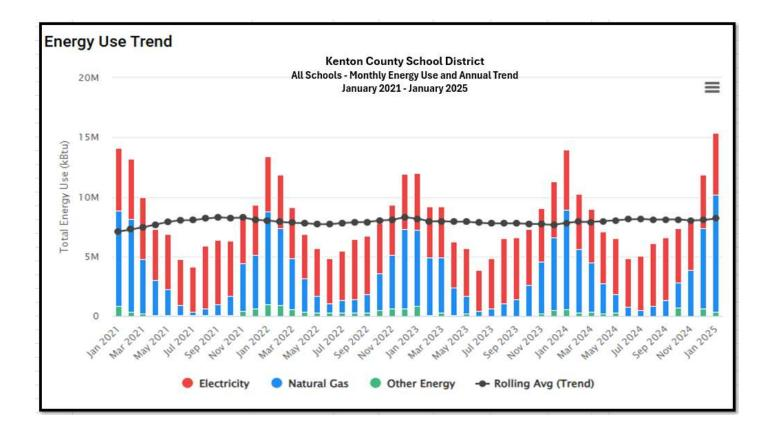
Comparison Year: 12-mo ending Jan 2008 (TFMS = 12-mo ending Jan 2012)

Data from ENERGY STAR Portfolio Manager Emissions Report Equivalency calculated using the US EPA Equivalency Calculator

Key takeaways this month:

- 1. Natural gas usage in January was higher than the past four years.
- 2. Six schools saw an increase in ENERGY STAR scores in January.
- 3. Dixie H.S continues to reduce unoccupied baseload resulting in savings over \$1600.

Current Performance

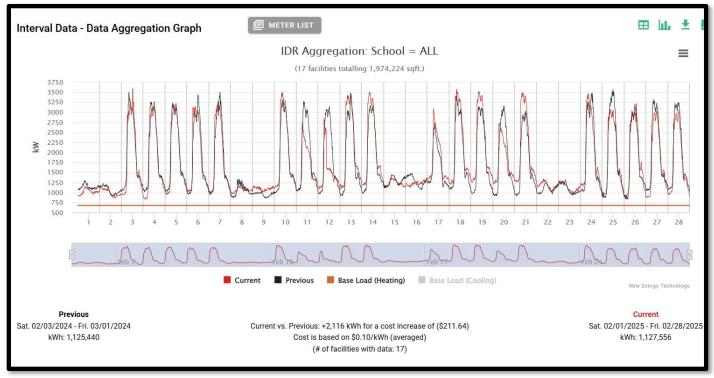




Moving from Monthly Billing Data to 15-minute Interval Data

Electricity Load Profiles

All Board Report Facilities included for February 2024 vs February 2025



Dixie High School February 2024 vs February 2025

