

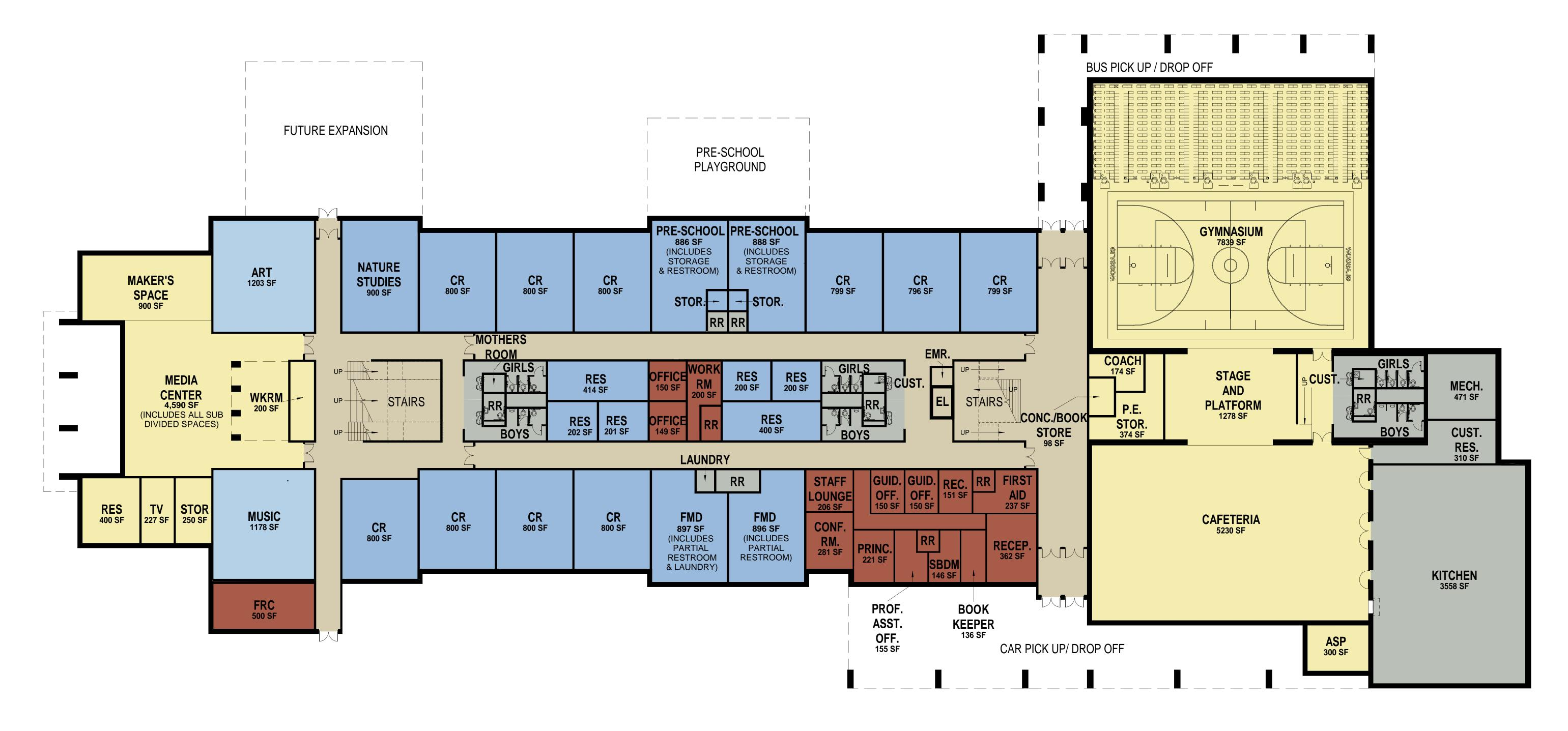
elementdesign landscape architecture+civil engineering+planning 366 south broadway lexington, ky 40508 p. 859.389.6533



NEW ELEMENTARY SCHOOL ON GREENDALE ROAD FAYETTE COUNTY PUBLIC SCHOOLS

LEXINGTON, KY





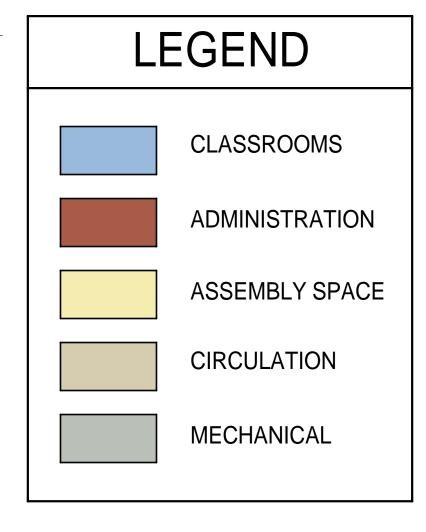
BUILDING AREAS

FIRST FLOOR : 60,780 SF

SECOND FLOOR: 29,365 SF

TOTAL : 90,145 SF





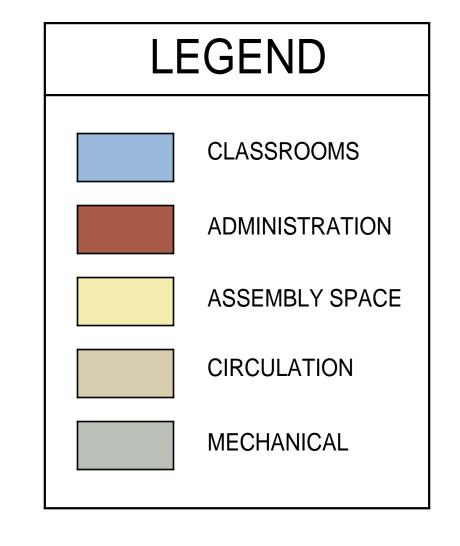






FIRST FLOOR : 60,780 SF
SECOND FLOOR : 29,365 SF
TOTAL : 90,145 SF







New Greendale Road Elementary School KDE - FCPS Program Space Comparison Fayette County Public Schools Edited version Mar 18, 2024

Program Space	Two-Story 750 Student Elementary School								
	KDE			FCPS			Schematic Design Concept		
	No.	S.F.		No.	S.F.		No.	S.F.	
	of Rooms	each Area	Total Area	of Rooms	each Area	Total Area	of Rooms	each Area	Total Area
Standard Classrooms	30	800	24,000	30	800	24,000	30	800	24,00
MD (Self-contained- possibly share a large restroom)	1	825	825	2	825	1,650	2	897	1,79
Resource Rooms	8	400	3,200	4	400	1,600	4	400	1,60
			,	8	200	1,600	8	200	1,60
Preschool Classrooms (Includes toilets and storage)	3	825	2,475	2	850	1,700	2	886	1,77
Art Classroom	1	800	800	1	1,050	1,200	1	1,050	1,20
Kiln Storage				1	150	,	1	150	,
Music Classroom	1	800	800	1	1,050	1,200	1	1,050	1,20
Storage				1	150	,	1	150	,
Flex Computer Classroom	1	800	800	1	900	900	1	900	90
ocally Identified Program Allowance	1	3,750	3,750	1		3,165	1		3,79
Nature Studies Classroom				1	900	900	1	900	90
Storage				1	100	100	1	100	10
Gym/Cafeteria Stage Platform				1	1,200	1,200	1	1,278	1,27
Gym Off-Court Bleachers for 750 Students				1	965	965	1	1,512	1,51
Administration (area included in Admin below)				1	1,243	1,243	1	1,743	1,74
FRYSC (area included in FRYSC below)				1	200	200	1	200	20
Media Center (Spaces below deducted from media center SF)	1	4,570	4,570	1	2,620	4,570	1	2,620	4,57
Office/Workroom		,	,	1	200	7-	1	200	,-
Storage				1	250		1	251	
TV Studio				1	200		1	202	
Maker's Space				1	900		1	900	
Resource room				1	400		1	400	
Kitchen	1	3,550	3,550	1	3,550	3,550	1	3,558	3,55
Cafeteria	1	5,530	5,530	1	5,230	5,530	1	5,230	5,53
After school program storage				1	300		1	300	
Gym / PE	1	6,875	6,875	1	6,875	6,875	1	6,875	6,87
Floor Area and Safety Zone (42'x74'=54'x90')				1	4,860		1	4,860	
Office				1	150		1	150	
Storage				1	300		1	300	
Administration	1	2,090	2,090	1		3,333	1		3,40
Reception & Gen. Business Area	1	200	200	1	363	363	1	362	36
Principal's Office (200-300)	1	150	150	1	200	200	1	221	22
Prof. Staff Asst. Office	1	150	150	1	150	150	1	155	15
First Aid	1	200	200	1	400	400	1	240	24
Bookkeeper Office				1	100	100	1	136	13
Records Room	1	150	150	1	150	150	1	150	18
Staff Workroom (1st & 2nd)	1	150	150	2	150	300	2	200	40
Staff Lounge (combined workroom or divided w/ workrooms)				1	200	200	1	206	20
*Staff Toilets (Min of 4, but depends on bldg design)									
*Laundry room (located near FMD & preschool)									
Bookstore/Concession (Include an ice machine)				1	100	100	1	98	Ç
Guidance Reception (Better usage if it is an office)	1	150	150	1	150	150	1	150	15
Guidance Office	1	150	150	1	150	150	1	150	15
SBDM Council Office	1	150	150	1	150	150	1	146	14
SBDM Council Conference Room	1	270	270	1	270	270	1	281	28
Mother's Room				1	50	50	1	50	
Security Resource Officer				1	150	150	1	165	16
Student Support Services Offices				3	150	450	3	165	49
RYSC	1	300	300	1	500	500	1	535	53
Custodial Receiving	1	250	250	1	350	350	1	310	3
OTAL NET AREA (SQ. FT.):			59,815			61,723			62,6
OTAL GROSS AREA (SQ. FT.):			80,831			83,409			90,1
KDE 74% Efficiency Factor Assumed) FCPS space requirements for Custodial Closets, Maintenance Storage, Share									90, I

^{**} This should really depend on how the building is laid out (per MJD).