PROACTIVE

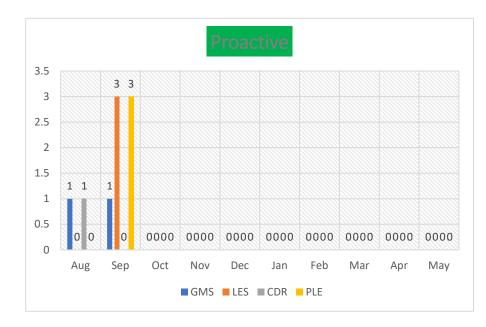
	Routine / Planned Occurrence										
	Aug	Sep	Oct	Nov	Dec	Jan	Feb	Mar	Apr	May	Jun
GMS	1	1	0	0	0	0	0	0	0	0	
LES	0	3	0	0	0	0	0	0	0	0	
CDR	1	0	0	0	0	0	0	0	0	0	
PLE	0	3	0	0	0	0	0	0	0	0	
TOTAL	2	7	0	0	0	0	0	0	0	0	

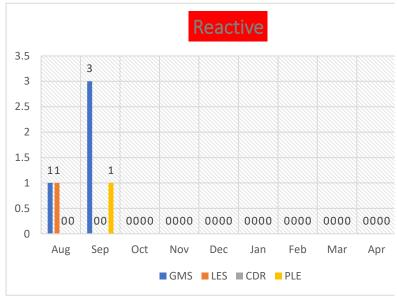
REACTIVE

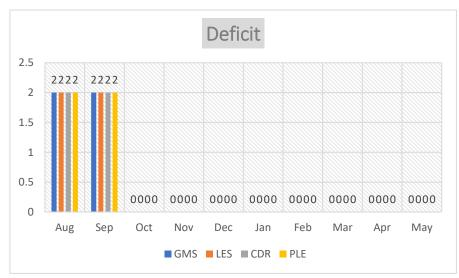
	Extraordinary / Unplanned Occurrence										
	Aug	Sep	Oct	Nov	Dec	Jan	Feb	Mar	Apr	May	Jun
GMS	1	3	0	0	0	0	0	0	0	0	
LES	1	0	0	0	0	0	0	0	0	0	
CDR	0	0	0	0	0	0	0	0	0	0	
PLE	0	1	0	0	0	0	0	0	0	0	
TOTAL	2	4	0	0	0	0	0	0	0	0	

DEFICITS

	Security Risks / Support										
	Aug	Sep	Oct	Nov	Dec	Jan	Feb	Mar	Apr	May	Jun
GMS	2	2	0	0	0	0	0	0	0	0	
LES	2	2	0	0	0	0	0	0	0	0	
CDR	2	2	0	0	0	0	0	0	0	0	
PLE	2	2	0	0	0	0	0	0	0	0	
TOTAL	8	8	0	0	0	0	0	0	0	0	







Jul

Jul

Jul

0000

May