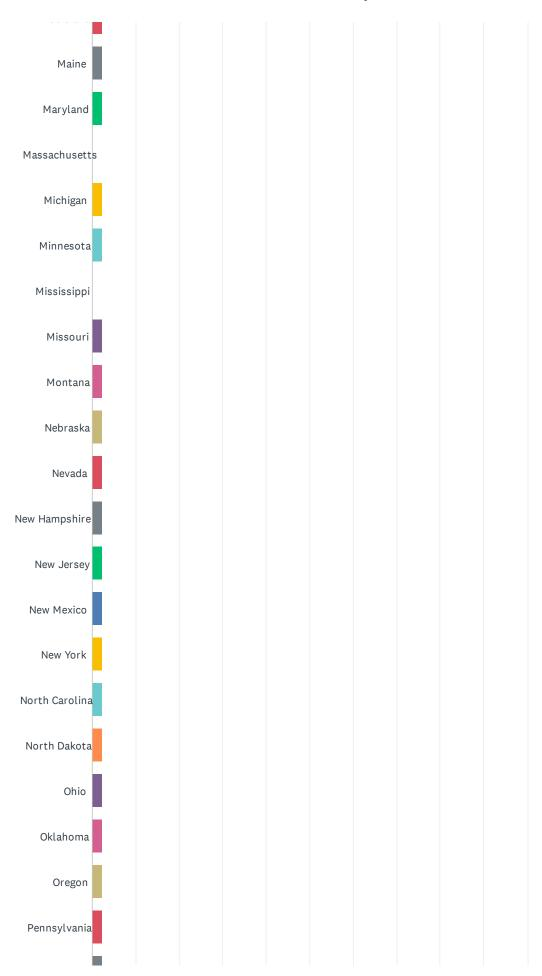
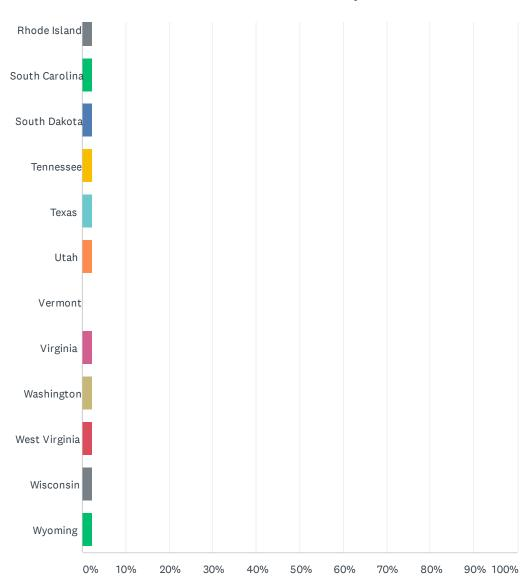
### Q1 What state do you represent?





#### 2020 General Golf Survey



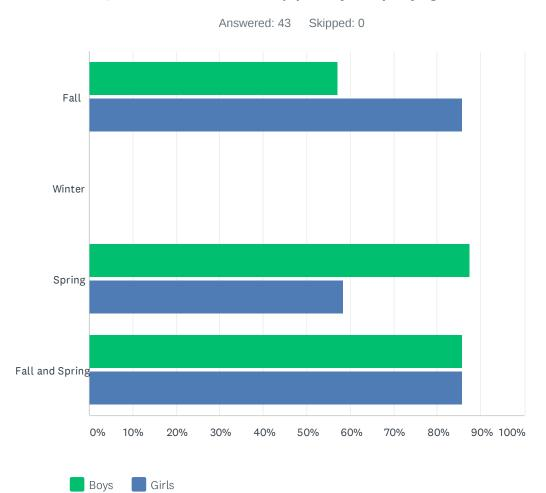
#### 2020 General Golf Survey

ANSWER CHOICES	RESPONSES	
Alabama	2.33%	1
Alaska	0.00%	0
Arizona	2.33%	1
Arkansas	2.33%	1
California	2.33%	1
Colorado	2.33%	1
Connecticut	2.33%	1
Delaware	0.00%	0
District of Columbia	0.00%	0
Florida	2.33%	1
Georgia	0.00%	0
Hawaii	0.00%	0
Idaho	2.33%	1
Illinois	2.33%	1
Indiana	2.33%	1
Iowa	2.33%	1
Kansas	2.33%	1
Kentucky	2.33%	1
Louisiana	2.33%	1
Maine	2.33%	1
Maryland	2.33%	1
Massachusetts	0.00%	0
Michigan	2.33%	1
Minnesota	2.33%	1
Mississippi	0.00%	0
Missouri	2.33%	1
Montana	2.33%	1
Nebraska	2.33%	1
Nevada	2.33%	1
New Hampshire	2.33%	1
New Jersey	2.33%	1
New Mexico	2.33%	1

#### 2020 General Golf Survey

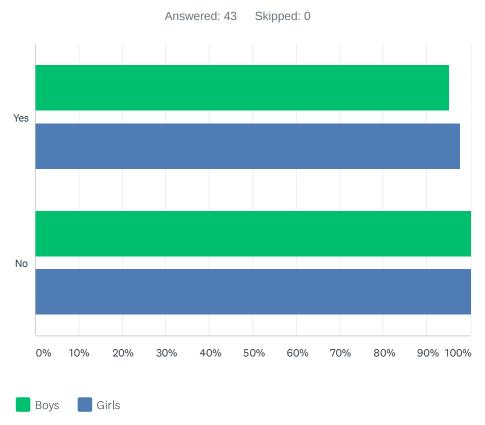
New York North Carolina	2.33%	1
North Dakota	2.33%	1
Ohio	2.33%	1
Oklahoma	2.33%	1
Oregon	2.33%	1
Pennsylvania	2.33%	1
Rhode Island	2.33%	1
South Carolina	2.33%	1
South Dakota	2.33%	1
Tennessee	2.33%	1
Texas	2.33%	1
Utah	2.33%	1
Vermont	0.00%	0
Virginia	2.33%	1
Washington	2.33%	1
West Virginia	2.33%	1
Wisconsin	2.33%	1
Wyoming	2.33%	1
TOTAL		43

### Q2 In what season(s) do you play golf?



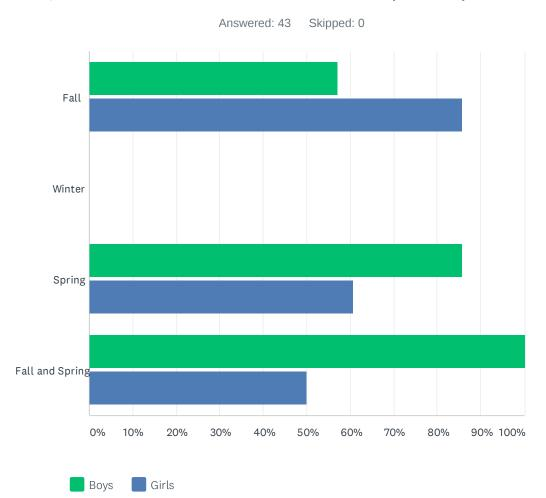
	BOYS	GIRLS	TOTAL RESPONDENTS	
Fall	57.14% 16	85.71% 24		28
Winter	0.00%	0.00%		0
Spring	87.50% 21	58.33% 14		24
Fall and Spring	85.71% 6	85.71% 6		7

### Q3 Do you allow spectators at your state tournament?



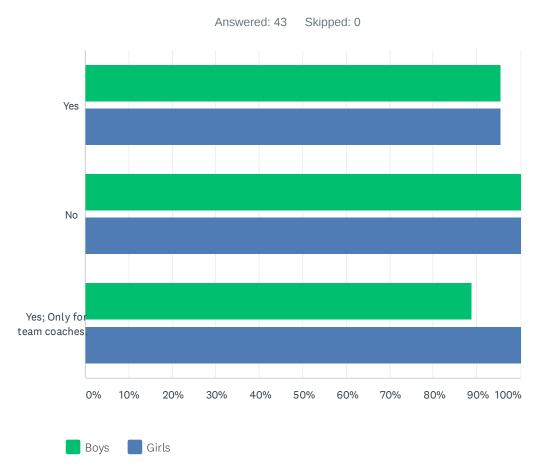
	BOYS	GIRLS	TOTAL RESPONDENTS
Yes	95.24% 40	97.62% 41	42
No	100.00%	100.00%	1

### Q4 In what season is the state championship held?



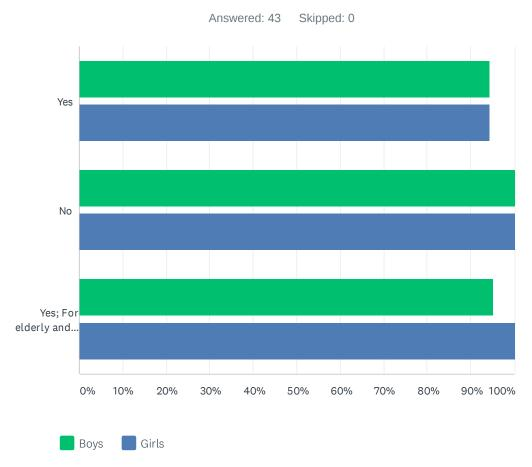
	BOYS	GIRLS	TOTAL RESPONDENTS	
Fall	57.14% 16	85.71% 24		28
Winter	0.00%	0.00%		0
Spring	85.71% 24	60.71% 17		28
Fall and Spring	100.00%	50.00% 1		2

### Q5 Do you allow carts for coaches at the state championship?



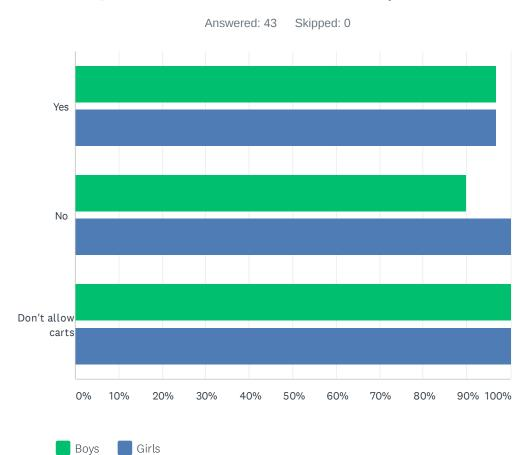
	BOYS	GIRLS	TOTAL RESPONDENTS
Yes	95.65% 22	95.65% 22	23
No	100.00% 13	100.00% 13	13
Yes; Only for team coaches.	88.89% 8	100.00%	9

### Q6 Do you allow carts for spectators at the state championship?



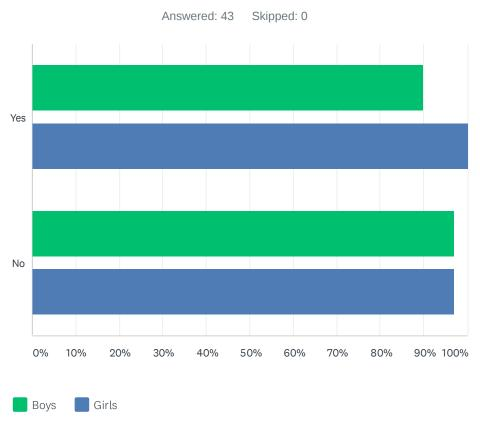
	BOYS	GIRLS	TOTAL RESPONDENTS
Yes	94.44% 17	94.44% 17	18
No	100.00% 6	100.00%	6
Yes; For elderly and disabled only.	95.24% 20	100.00% 21	21

### Q7 Is cart use confined to cart paths?



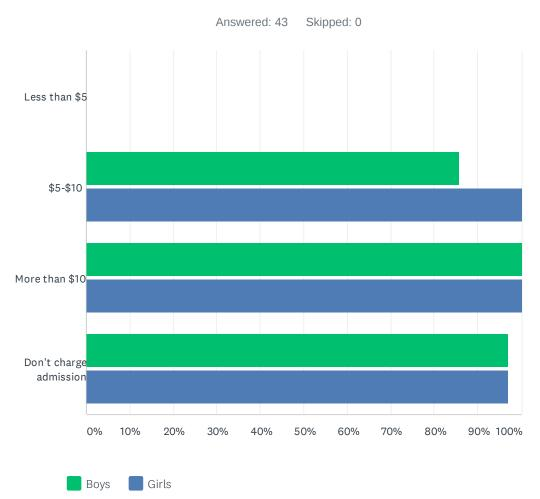
	BOYS	GIRLS	TOTAL RESPONDENTS	
Yes	96.88% 31	96.88% 31		32
No	90.00%	100.00% 10		10
Don't allow carts	100.00% 1	100.00%		1

### Q8 Do you charge admission for the golf state championship?



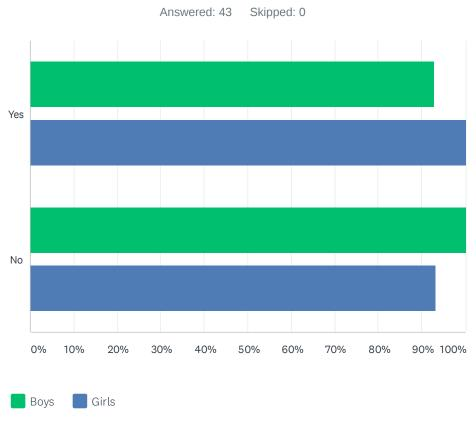
	BOYS	GIRLS	TOTAL RESPONDENTS
Yes	90.00% 9	100.00% 10	10
No	96.97% 32	96.97% 32	33

### Q9 How much do you charge for admission?



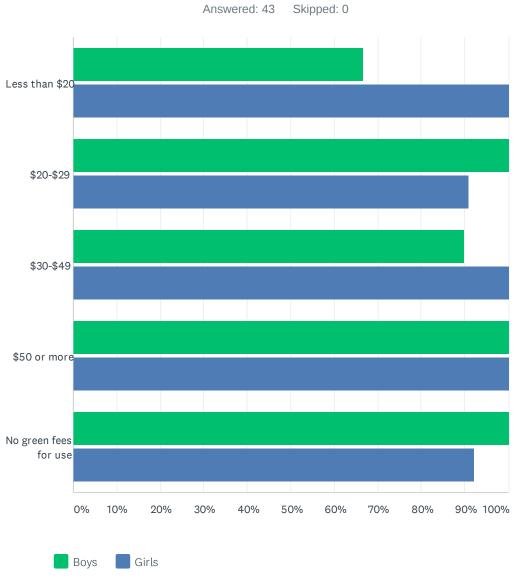
	BOYS	GIRLS	TOTAL RESPONDENTS
Less than \$5	0.00%	0.00%	0
\$5-\$10	85.71% 6	100.00% 7	7
More than \$10	100.00%	100.00%	2
Don't charge admission	97.06% 33	97.06% 33	34

# Q10 Are you charged green fees by the golf course for state championship use?



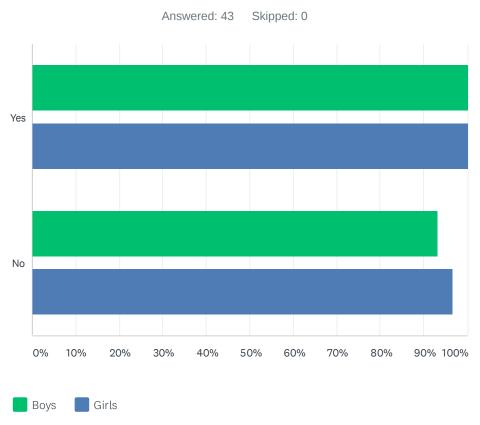
	BOYS	GIRLS	TOTAL RESPONDENTS
Yes	92.86% 26	100.00% 28	28
No	100.00% 15	93.33% 14	15

### Q11 How much are the green fees charged by the host course?



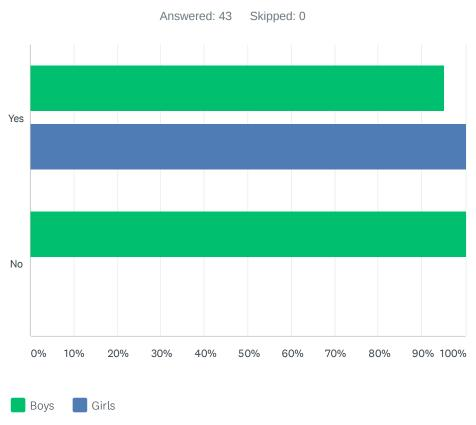
	BOYS	GIRLS	TOTAL RESPONDENTS	
Less than \$20	66.67% 4	100.00% 6		6
\$20-\$29	100.00% 11	90.91% 10		11
\$30-\$49	90.00%	100.00% 10		10
\$50 or more	100.00%	100.00% 4		4
No green fees for use	100.00% 13	92.31% 12		13

### Q12 Do you charge schools green fees at the state championship?



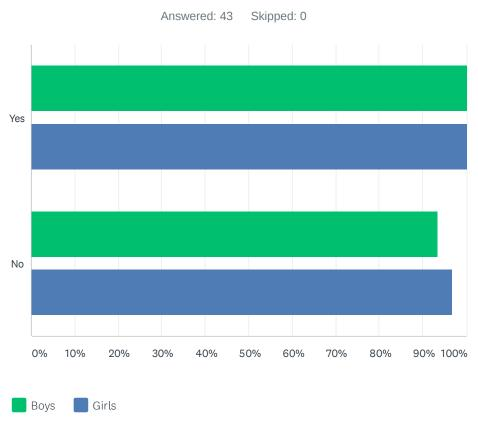
	BOYS	GIRLS	TOTAL RESPONDENTS
Yes	100.00% 13	100.00% 13	13
No	93.33% 28	96.67% 29	30

# Q13 Do you allow the use of range finders for distance in state tournament play?



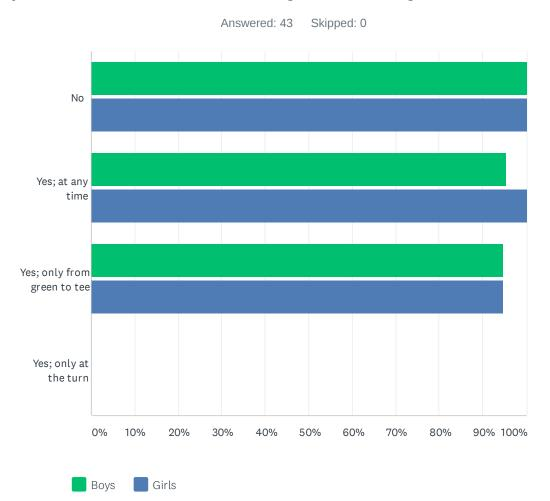
	BOYS	GIRLS	TOTAL RESPONDENTS
Yes	95.24% 40	100.00% 42	42
No	100.00%	0.00%	1

# Q14 In state tournament play, do you allow players to use cell phones during the round?



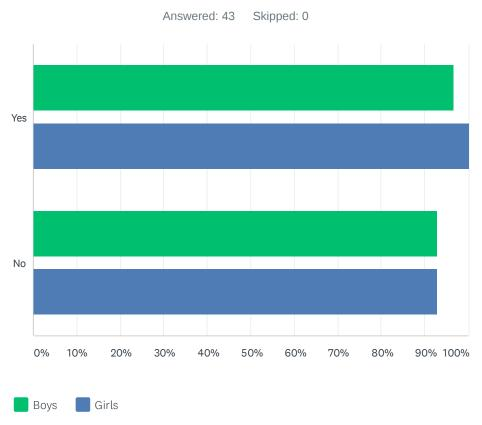
	BOYS	GIRLS	TOTAL RESPONDENTS
Yes	100.00% 12	100.00% 12	12
No	93.55% 29	96.77% 30	31

### Q15 Do you allow coaches to coach golfers during state tournament play?



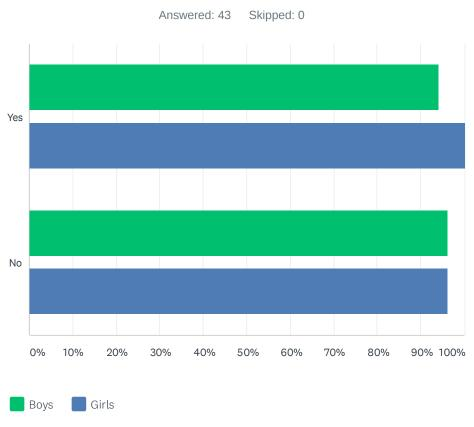
	BOYS	GIRLS	TOTAL RESPONDENTS	
No	100.00%	100.00%		3
Yes; at any time	95.45% 21	100.00% 22		22
Yes; only from green to tee	94.74% 18	94.74% 18		19
Yes; only at the turn	0.00%	0.00%		0

### Q16 Do you utilize scoring monitors during state tournament play?



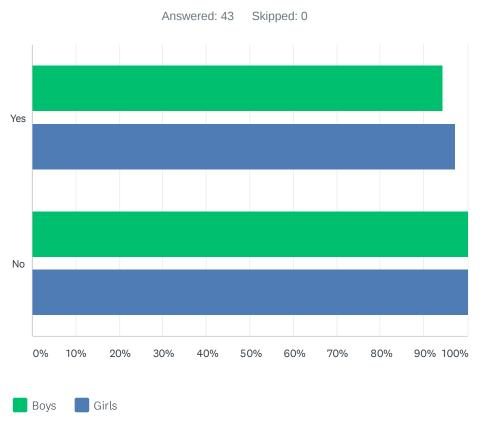
	BOYS	GIRLS	TOTAL RESPONDENTS
Yes	96.55% 28	100.00% 29	29
No	92.86% 13	92.86% 13	14

## Q17 Do you differentiate between regular season matches and tournaments?



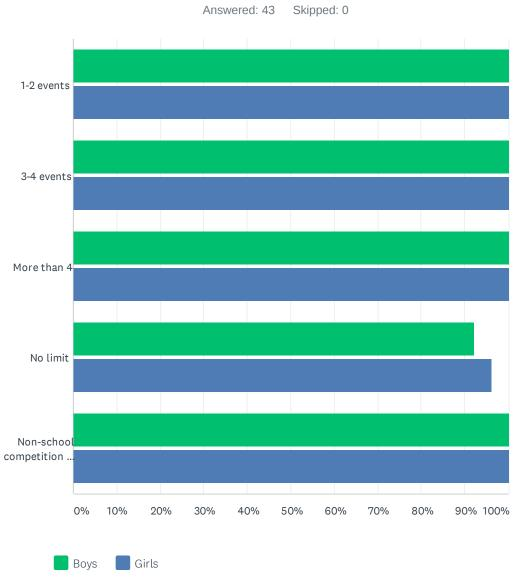
	BOYS	GIRLS	TOTAL RESPONDENTS
Yes	94.12% 16	100.00% 17	17
No	96.15% 25	96.15% 25	26

# Q18 Do you allow students to play in non-school golf competition during the school season? (e.g., AJGAevents)



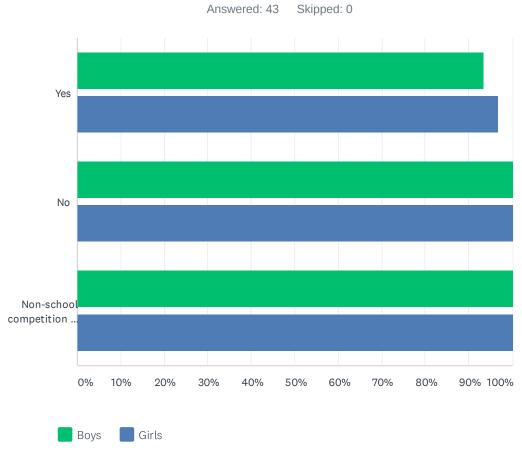
	BOYS	GIRLS	TOTAL RESPONDENTS
Yes	94.44% 34	97.22% 35	36
No	100.00%	100.00%	7

### Q19 If non-school competition is allowed, what is limit on the number of events?



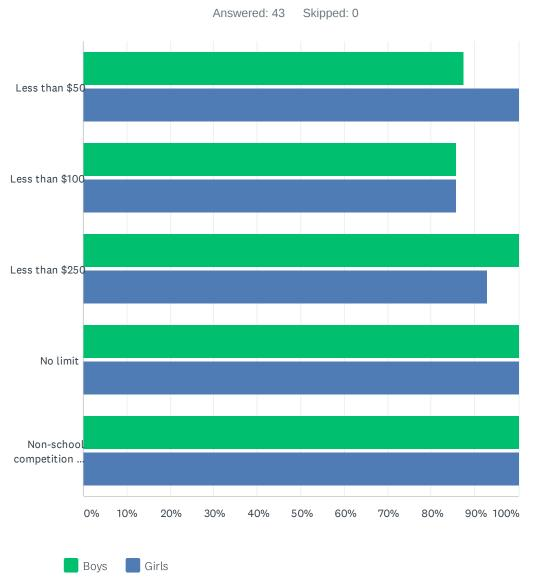
	BOYS	GIRLS	TOTAL RESPONDENTS	
1-2 events	100.00%	100.00%		
	6	6		6
3-4 events	100.00%	100.00%		
	2	2		2
More than 4	100.00%	100.00%		
	2	2		2
No limit	92.31%	96.15%		
	24	25		26
Non-school competition not allowed in season	100.00%	100.00%		
	7	7		7

# Q20 Do you allow golfers to accept prizes/gift certificates in non-school competition?



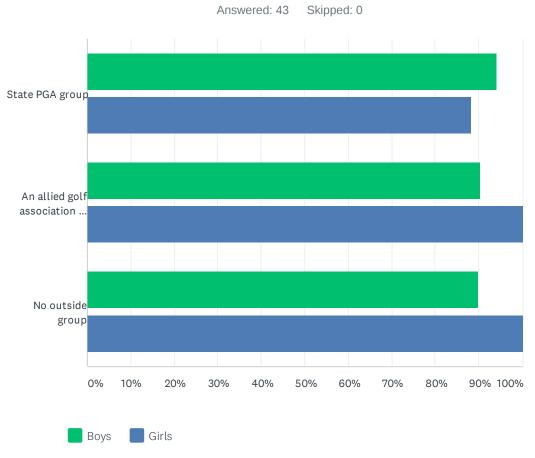
	BOYS	GIRLS	TOTAL RESPONDENTS	
Yes	93.55% 29	96.77% 30		31
No	100.00%	100.00%		9
Non-school competition is not allowed	100.00%	100.00%		3

### Q21 What is the value limit of prizes/gift certificates?



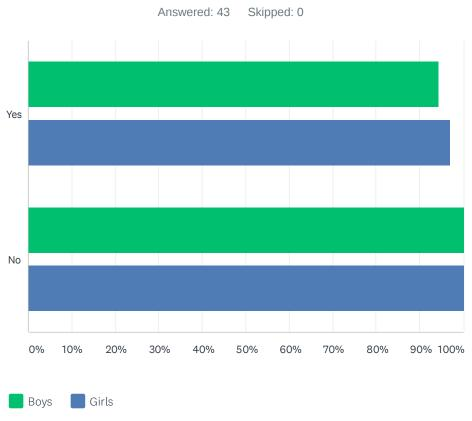
	BOYS	GIRLS	TOTAL RESPONDENTS	
Less than \$50	87.50%	100.00%		
	7	8		8
Less than \$100	85.71%	85.71%		
	6	6		7
Less than \$250	100.00%	92.86%		
	14	13		14
No limit	100.00%	100.00%		
	11	11		11
Non-school competition is not allowed	100.00%	100.00%		
	3	3		3

## Q22 To help administer your state tournament, does your state work with any of the following?



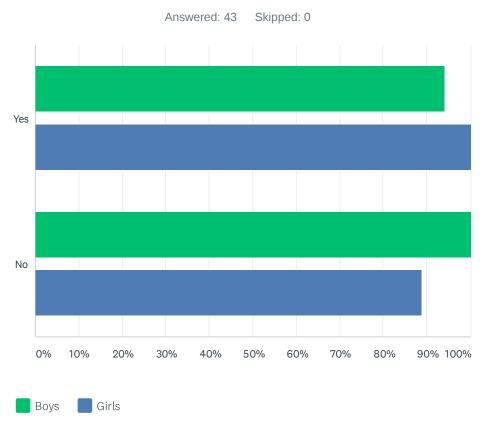
	BOYS	GIRLS	TOTAL RESPONDENTS
State PGA group	94.12% 16	88.24% 15	17
An allied golf association of the USGA	90.48%	100.00% 21	21
No outside group	90.00%	100.00% 10	10

## Q23 Does your state tournament include a practice round before the first day?



	BOYS	GIRLS	TOTAL RESPONDENTS
Yes	94.29% 33	97.14% 34	35
No	100.00%	100.00%	8

### Q24 Does your state provide live scoring during the state tournament?

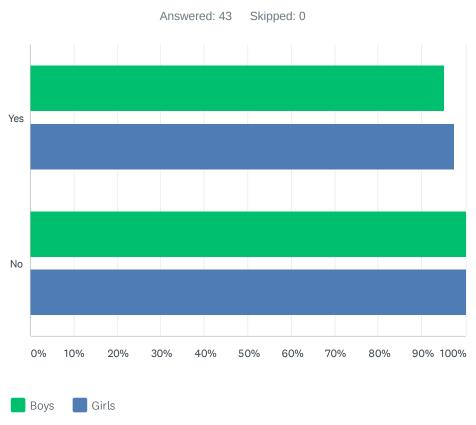


	BOYS	GIRLS	TOTAL RESPONDENTS
Yes	94.12% 32	100.00% 34	34
No	100.00%	88.89% 8	9

### Q25 If you use live scoring, which company/provider do you use?

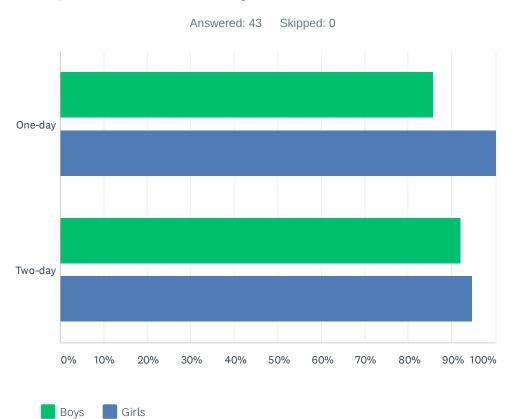
Answered: 43 Skipped: 0

### Q26 Does your state utilize rules officials in any capacity during the state tournament?



	BOYS	GIRLS	TOTAL RESPONDENTS
Yes	95.12% 39	97.56% 40	41
No	100.00%	100.00%	2

### Q27 What format is your state tournament?



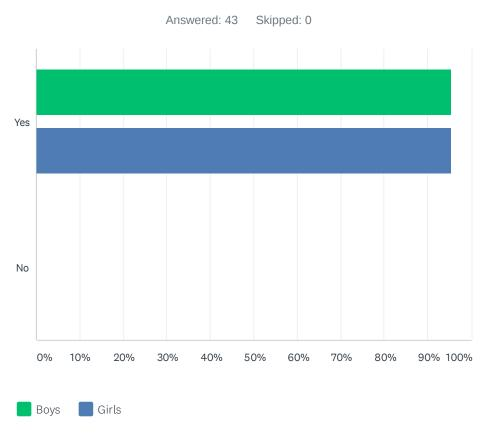
	BOYS	GIRLS	TOTAL RESPONDENTS	
One-day	85.71% 6	100.00% 7		7
Two-day	92.11% 35	94.74% 36		38

# Q28 How many players compete at your state tournament? (Open answer)

Answered: 43 Skipped: 0

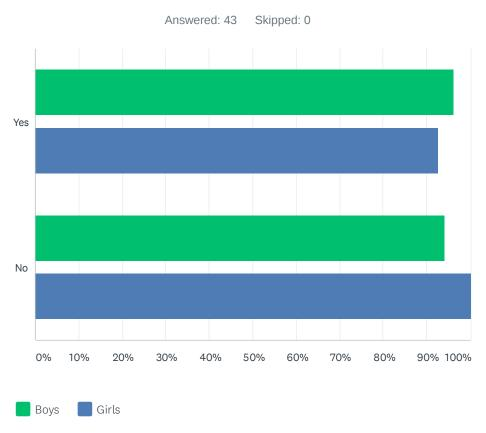
ANSWER CHOICES	RESPONSES	
Boys:	95.35%	41
Girls:	97.67%	42

### Q29 Does your state allow individuals not on a qualifying team to compete at the state tournament?



	BOYS	GIRLS	TOTAL RESPONDENTS
Yes	95.35% 41	95.35% 41	43
No	0.00%	0.00%	0

# Q30 If individuals from non-qualifying teams do compete in the state tournament, is a qualifying score used?



	BOYS	GIRLS	TOTAL RESPONDENTS
Yes	96.30% 26	92.59% 25	27
No	94.12% 16	100.00% 17	17

### Q31 Additional Comments:

Answered: 43 Skipped: 0