
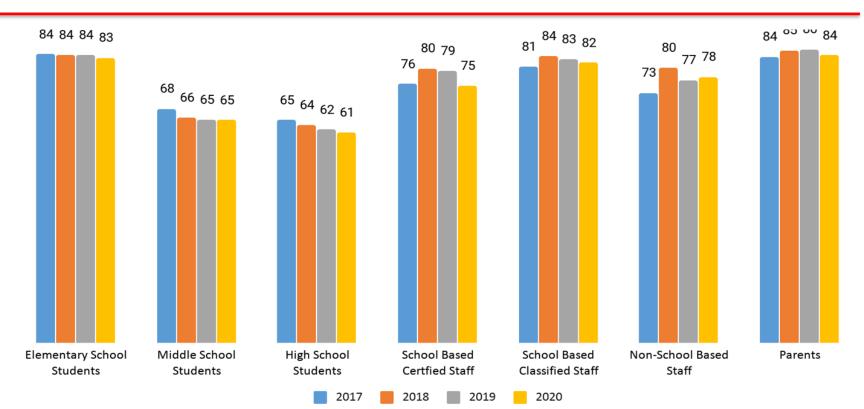
2019-20 Comprehensive School Survey Results



Board of Education Meeting June 23, 2020

Overall Satisfaction

Satisfaction rates have remained relatively stable over the last 4 years across most groups



I am very satisfied with JCPS.

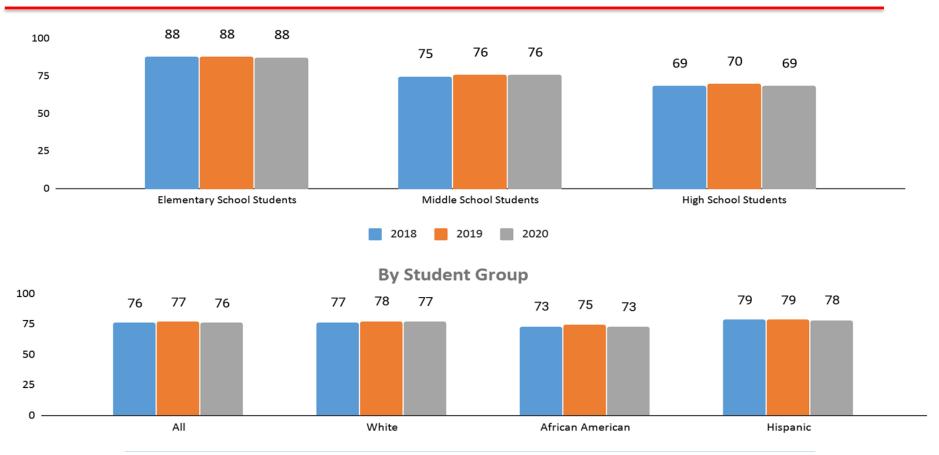
I am very satisfied with my school.

I would rather go to this school than any other school.



Culture & Climate – Sense of Belonging

Sense of belonging is stable over last 3 years, but declines from elementary to high school and lower for African American students



I feel like I am part of my school community.

I feel that I belong in my school.

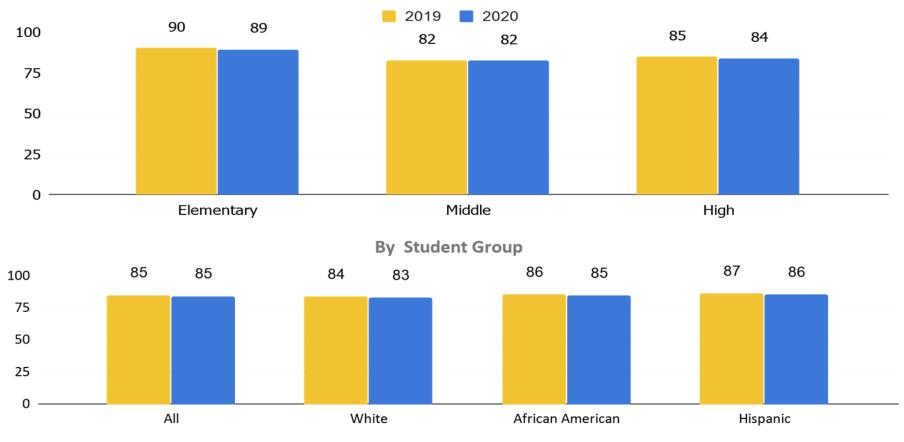
I really like other students in my school.

Backpack – Success Skills

Ratings on success skills are stable and are similar across student groups



4

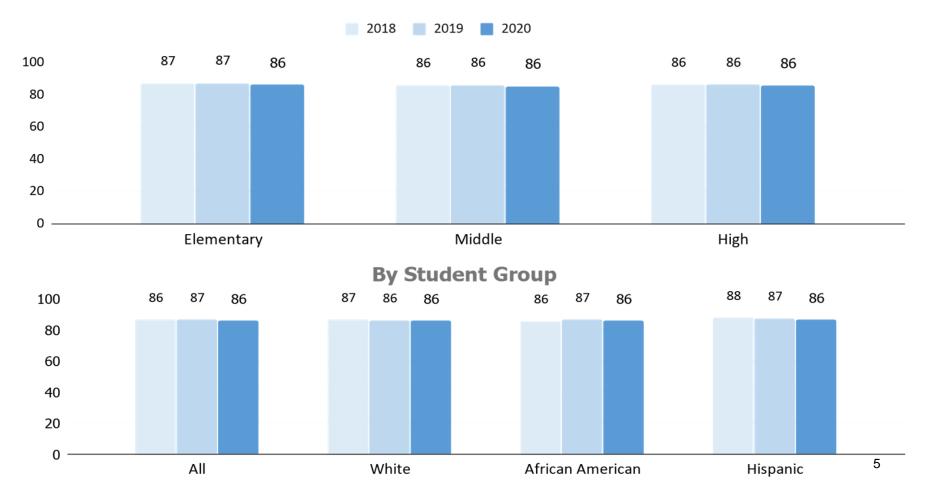


Prepared & Resilient Learner	I set goals and then work to achieve them.
Globally & Culturally Competent	I feel comfortable stating my opinion in class even if it disagrees with the
Citizen	opinions of other students.
Emerging Innovator	I have opportunities to design and create new pictures, videos, or written work.
Effective Communicator	My teacher lets me show what I know in different ways (projects,
	presentations, tests, etc.).
Draductiva Callaborator	My deservator and I have apportunities to work together on projects

Racial Equity – Challenging Work

No difference across student groups in student perceptions of challenging work JCP

My teachers give me challenging work.

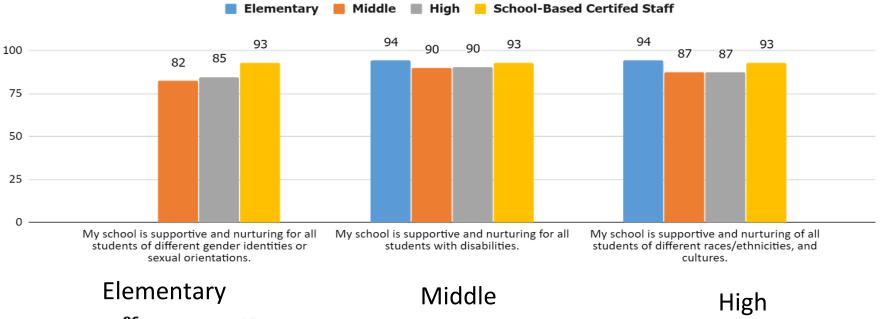


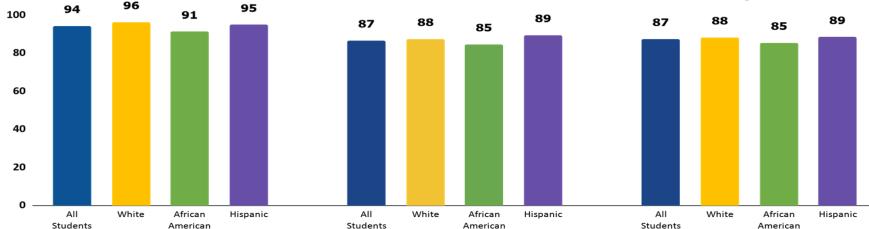
Equity Environment - New Items



6

Overall, high ratings across levels and groups; higher ratings for support of students with disabilities than race or gender identities





Key Takeaways

- **Overall** satisfaction rates have remained relatively stable over the last 4 years across most groups
- **Climate and Culture** sense of belonging is stable over last 3 years, but declines from elementary to high school and lower for African American students
- **Backpack** ratings on success skills are stable from last year and are similar across student groups
- **Racial Equity** No difference across student groups in student perceptions of challenging work
- Racial Equity (New Items) higher ratings for support/ nurturing of students with disabilities than race or gender identities

