

EXCELLENCE With EQUITY



Donna M. Hargens, Ed.D.

Superintendent

January 24, 2017








VISION 2020

With EQUITY







Vision


All JCPS students graduate prepared, empowered, and inspired to reach their full potential and contribute as thoughtful, responsible citizens of our diverse, shared world.











Field Elementary School

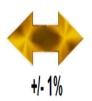
Board Data Dashboard

JCPS At-A-Glance

Through School Day: 97

Avg. Daily Attendance Rate YTD

PY: 94%



CY: 94.3%

Slide Show

Through School Date: 01/23/2017

Staff Avg. Daily Attendance Rate

PY: 95%



CY: 95% **Total Behavior Incidents**

CY: 104,958



PY: 65,475

Total Suspensions

CY: 10,722



PY: 7,856

Total Unexcused Absences YTD

281,950

CY: 307,588 **Staff Capacity**

Filled: 6,434

Vacant: 73

Efficiency Rate: 98.9%

As of 1-20-2017

Student Attendance



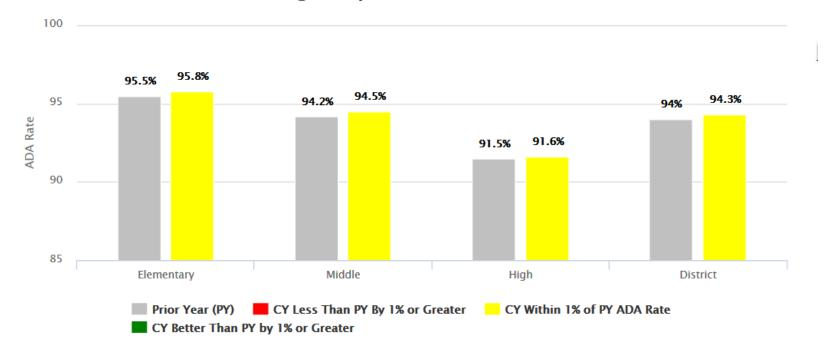
JCPS At-A-Glance





Student Average Daily Attendance Rates

Average Daily Attendance Rate YTD



Staff Attendance



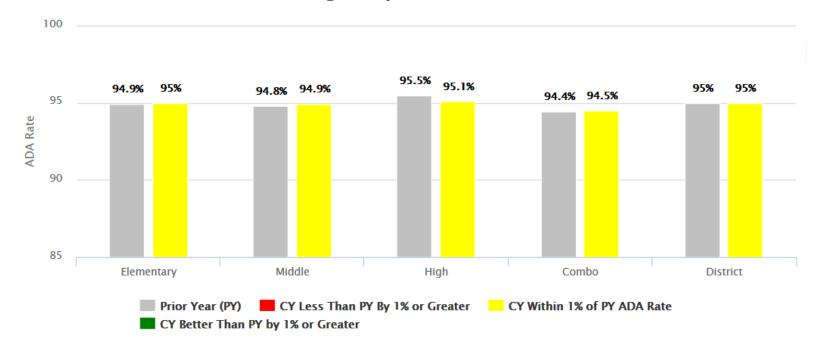
JCPS At-A-Glance



Through 97 School Days (01/23/2017)

Staff Average Daily Attendance Rate

Staff Average Daily Attendance Rate YTD



Student Behavior



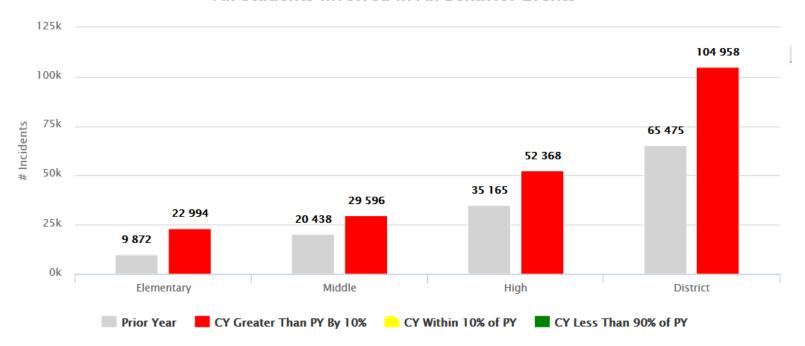
JCPS At-A-Glance





Total Behavior Occurrences

All Students Involved in All Behavior Events



Board Data Dashboard

JCPS At-A-Glance

Through School Day: 97

Avg. Daily Attendance Rate YTD

PY: 94%



CY: 94.3%

Slide Show

Through School Date: 01/23/2017

Staff Avg. Daily Attendance Rate

PY: 95%



CY: 95% **Total Behavior Incidents**

CY: 104,958



PY: 65,475

Total Suspensions

CY: 10,722



PY: 7,856

Total Unexcused Absences YTD

281,950

CY: 307,588 **Staff Capacity**

Filled: 6,434

Vacant: 73

Efficiency Rate: 98.9%

As of 1-20-2017

Student Behavior

- Failure to respond is one of the top events for all levels
- Student Conference is one of the top resolutions for all levels

	Top 3 Events	Top 3 Resolutions
Elementary	Failure to respond Horseplay Fighting	Student Conference Phone Call Parent/Guardian Conference
Middle	Failure to respond Horseplay Fighting	Student Conference ISAP Partial Day Out of School Suspension
High	Failure to respond Unexcused tardiness Nonattendance to class	ISAP Partial Day Student Conference Detention





Certified Vacancies

(as of 01.20.17)

Resignations	23
Retirements	7
Transfers/Reassignments	16
New Positions*	20
Other: See comment	4.5
Vacant All Year	2.5
Total	73





FOSTERING RESILENCY 2016-17: LOUISVILLE LINKED DATA REPORT



Key Findings

- 45,148 links were made across 141 JCPS schools/sites through the 5th Pupil Month.
- . 17,886 students have been linked with a resource to help meet a need.
- 7,023 (39%) of students had 2 or more needs linked with a resource.

Cumulative Number of Students Served and Links Made Through Pupil Month 5 17,886 Students were linked with a resource 45,148 Links were made Type of Links: This Year vs Last Year Basic Needs Who is making the referrals? Other 13% Feacher 19% Student 12% Parent/Guardian 7% Asst. Principal 3% 2% 45%

| Basic Needs | 39% | 45% | 45% | 45% | 45% | 45% | 45% | 45% | 45% | 45% | 45% | 45% | 45% | 45% | 45% | 45% | 45% | 45% | 40% | 45% | 50% | 40% | 45% | 50% | 40% | 45% | 50% | 40% | 45% | 50% | 40% | 45% | 50% | 40% | 45% | 50% | 40% | 45% | 50% | 40% | 45% | 50% | 40% | 45% | 50% | 40% | 45% | 50% | 40% | 45% | 50% | 40% | 45% | 50% | 40% | 45% | 50% | 40% | 45% | 50% | 40% | 45% | 50% | 40% | 45% | 50% | 40% | 45% | 50% | 40% | 45% | 50% | 40% | 45% | 50% | 40% | 45% | 50% | 40% | 45% | 50% | 40% | 45% | 50% | 40% | 45% | 50% | 40% | 45% | 50% | 40% | 45% | 50% | 40% | 45% | 50% | 40% | 45% | 50% | 40% | 45% | 50% | 40% | 45% | 50% | 40% | 45% | 50% | 40% | 45% | 50% | 40% | 45% | 50% | 40% | 45% | 50% | 40% | 45% | 50% | 40% | 45% | 50% | 40% | 45% | 50% | 40% | 45% | 50% | 40% | 45% | 50% | 40% | 45% | 50% | 40% | 45% | 50% | 40% | 45% | 50% | 40% | 45% | 50% | 40% | 45% | 50% | 40% | 45% | 50% | 40% | 45% | 50% | 40% | 45% | 50% | 40% | 45% | 50% | 40% | 45% | 50% | 40% | 45% | 50% | 40% | 45% | 50% | 40% | 45% | 50% | 40% | 45% | 50% | 40% | 45% | 50% | 40% | 45% | 50% | 40% | 45% | 50% | 40% | 45% | 50% | 40% | 45% | 50% | 40% | 45% | 50% | 40% | 45% | 50% | 40% | 45% | 50% | 40% | 45% | 50% | 40% | 45% | 50% | 40% | 45% | 50% | 40% | 45% | 50% | 40% | 45% | 50% | 40% | 45% | 50% | 40% | 45% | 50% | 40% | 45% | 50% | 40% | 45% | 50% | 40% | 45% | 50% | 40% | 45% | 50% | 40% | 45% | 50% | 40% | 45% | 50% | 40% | 45% | 50% | 40% | 45% | 50% | 40% | 45% | 50% | 40% | 45% | 50% | 40% | 45% | 50% | 40% | 45% | 50% | 40% | 45% | 50% | 40% | 45% | 50% | 40% | 45% | 50% | 40% | 45% | 50% | 40% | 45% | 50% | 40% | 45% | 50% | 40% | 45% | 50% | 40% | 45% | 50% | 40% | 45% | 50% | 40% | 45% | 50% | 40% | 45% | 50% | 40% | 45% | 50% | 40% | 45% | 50% | 40% | 45% | 50% | 40% | 45% | 50% | 40% | 45% | 50% | 40% | 45% | 50% | 40% | 45% | 50% | 40% | 45% | 50% | 40% | 45% | 50% | 40% | 45% | 50% | 40% | 45% | 50% | 40% | 45% | 40% | 40% | 40% | 40% | 40% | 40% | 40% | 40% | 40% | 40% | 40% | 40% | 40% | 40% | 40% | 40

Note: Mental Health and Physical Health Needs have increased this year compared to last year.





Superintendent's Listen and Learn Series


https://youtu.be/arCr91n2A9A































EXCELLENCE With EQUITY



U of L College of Arts and Sciences Yearlings Club Forum Series



EXCELLENCE With EQUITY



2017 Join Hands for Change Gala: Pursuing the Dream to Reality

Benjamin L. Hooks Institute for Social Change at the University of Memphis

























